### Sarawak Energy's New Low Energy HQ

#### And first 'green building' in Sarawak





Presented on behalf of the design team by:

Gregers Reimann, MD IEN Consultants www.ien.com.my

1 October 2012 [Slides by IEN Consultants and Jurubina Unireka]



### Contents

- Green Building Index (GBI)
- Design features of Sarawak Energy HQ
- Questions and answers



Launch of Sarawak Energy HQ, 18 September 2012





#### **GREENING MALAYSIA**

Over 26 Million Square Feet of Green Building in 3 years

















































THE GBI RATING TOOLS





















POINTS ALLOCATION CHAI
35
21

GBI CLASSIFICATION		
POINTS	GBI RATING	
86+ points	Platinum	
76 to 85 points	Gold	
66 to 75 points	Silver	
50 to 65 points	Certified	















www.greenbuildingindex.org















MALAYSIA GREEN BUILDING CONFEDERATION

A-29-9, Block A. 59000 Rangsar Malaysia

Tel +603-2282 8232 Fax +603-2284 8232 Email info@mgbc.org.my

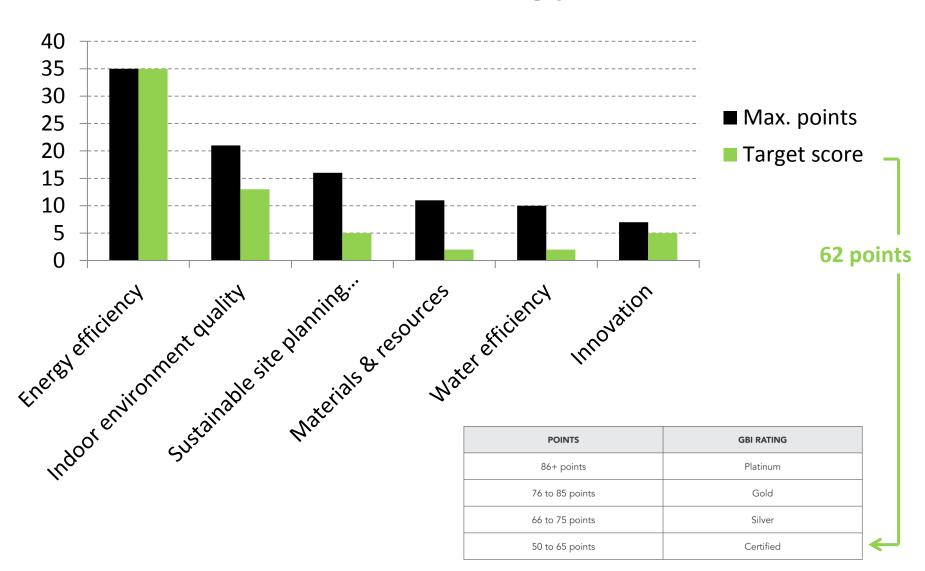
www.mgbc.org.my

malaysia VAILABLE

www.greenpagesmalaysia.com

**GREENBUILDINGINDEX SDN BHD** A-12-13A Menara UOA Bangsar, 5 Jalan Bangsar Utama 1 59000 Kuala Lumpur, Malaysia Tel +603 2283 2566 Fax +603 2284 2566

# Green Building Index (GBI) for Sarawak Energy HQ



## **Energy Efficiency**

Think of buildings like a bucket of water

#### **Energy supply**







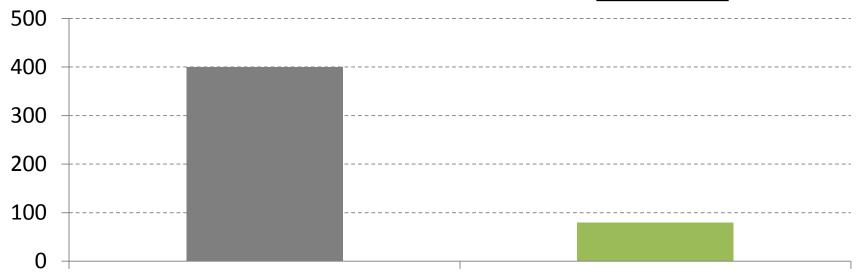
Energy wastage ("plug the holes")

## Sarawak Energy HQ: Very Energy Efficient

("plugging the holes")

Building Energy Intensity (kWh/m2 year)





#### Former SEB HQ



NB. Approximate figure. Energy consumption of Scada subtracted (assumed to be 1/3 of the building's energy bill)

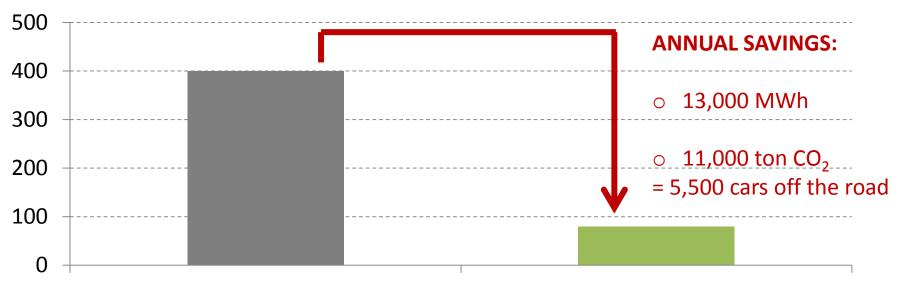
#### New SEB HQ



NB. As per measured data April -July 2012

# Savings for Sarawak Energy HQ

# Building Energy Intensity (kWh/m2 year)



#### Former SEB HQ



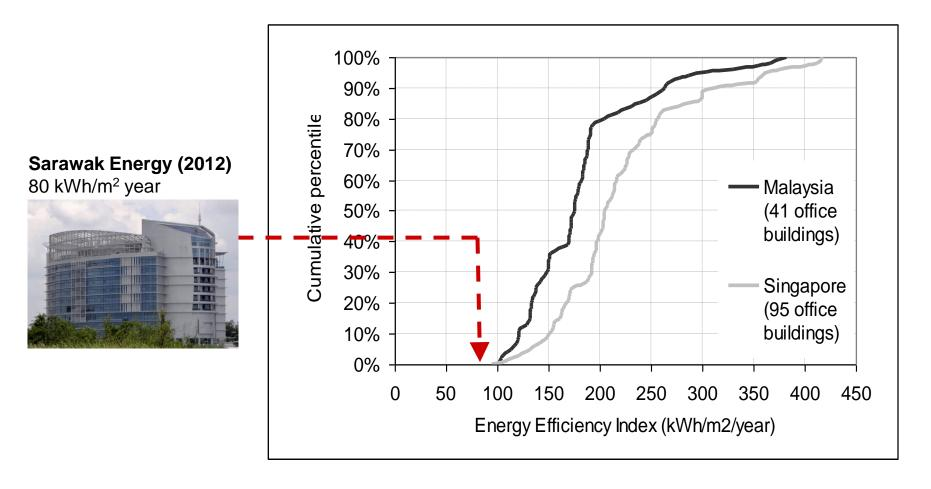
NB. Approximate figure. Energy consumption of Scada subtracted (assumed to be 1/3 of the building's energy bill)

#### New SEB HQ



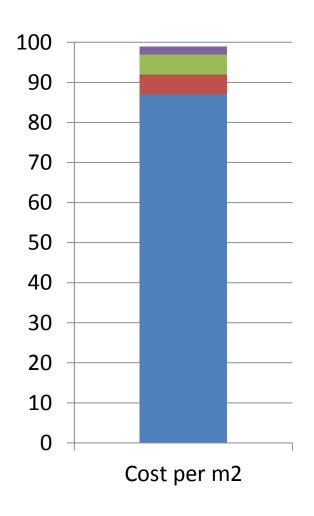
NB. As per measured data April -July 2012

# **Energy Efficiency of Buildings in Malaysia and Singapore**



**Sarawak Energy** is 'off the scale' but in the right end of the scale, i.e. being highly energy efficient

# Operational Costs of a Building



# Studies have proven that a **good indoor environment** leads to:

- Less sick leave
- Higher well-being
- More productive employees
- Students score higher on exams
- Shops have higher sales
- Hospitals can discharge patients faster

# The New Sarawak Energy HQ

And the team that made it happen





# SITE & CONTEXT



### PASSIVE ARCHITECTURE

#### **NORTH & SOUTH ORIENTATION**



The building's main axis of orientation is parallel to the east-west axis and most of the windows are facing the north and south to reduce excessive heat gain.





into the building.



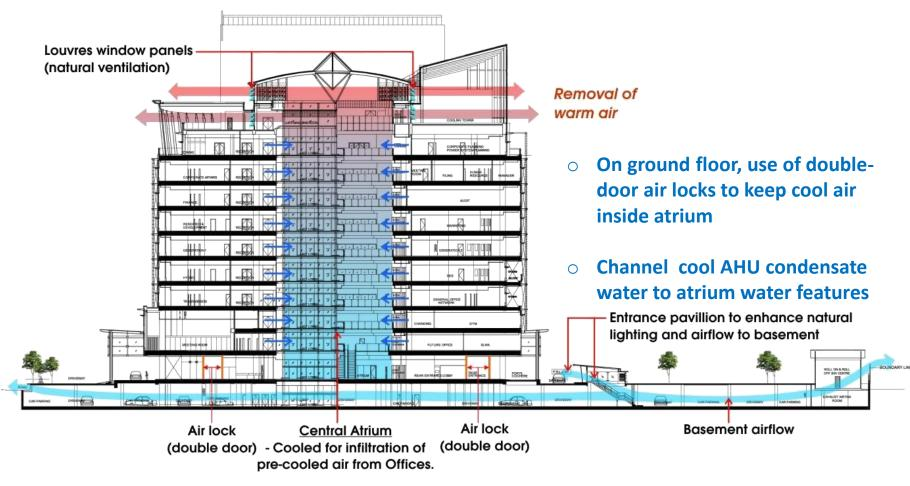
East and west facades have thehighest exposure to solar heat gain and are protected by cladded walls, extended sun-shading louvers and double glazing which reduce solar heat gain and yet permit the transmittance of natural lighting



Generous glazed facades are lined along the north and south elevation. These facades are exposed to minimal direct sunlight and are featured with glazed curtain walls.

#### PASSIVE ARCHITECTURE

"Free cooling" of atrium from spill-over air-con from offices



THERMAL COMFORT & NATURAL VENTILATION

### AHU Condensate Water Cools Atrium




Video link: <a href="http://www.youtube.com/watch?v=FTyNaD5VYRM">http://www.youtube.com/watch?v=FTyNaD5VYRM</a>



**NORTH** 


# **DAYLIGHTING**








### ATRIUM DAYLIGHTING





## **DAYLIGHTING**

#### NATURAL LIGHTING



**Atrium Skylight Roof Fixing** 



**Catwalk** 



**Typical Office** 



**Retractable Blind** 



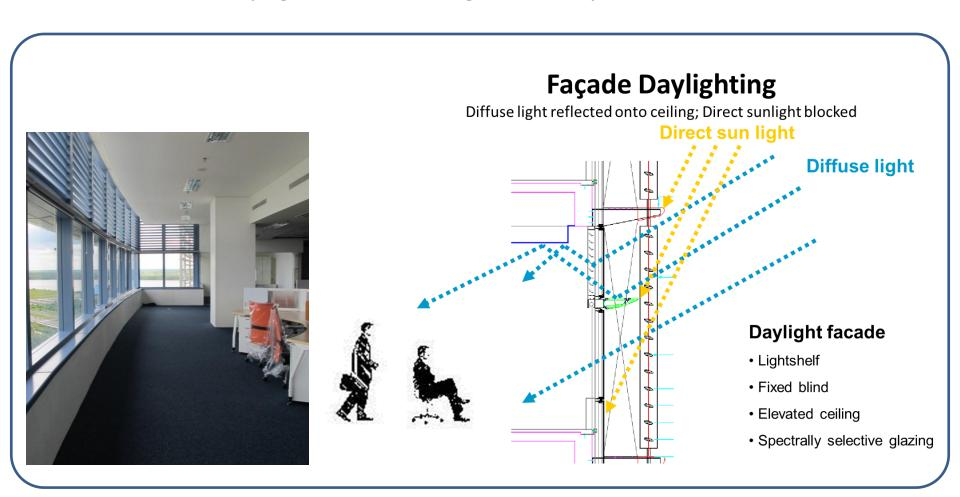
**Atrium** 



**Motorised Blind** 

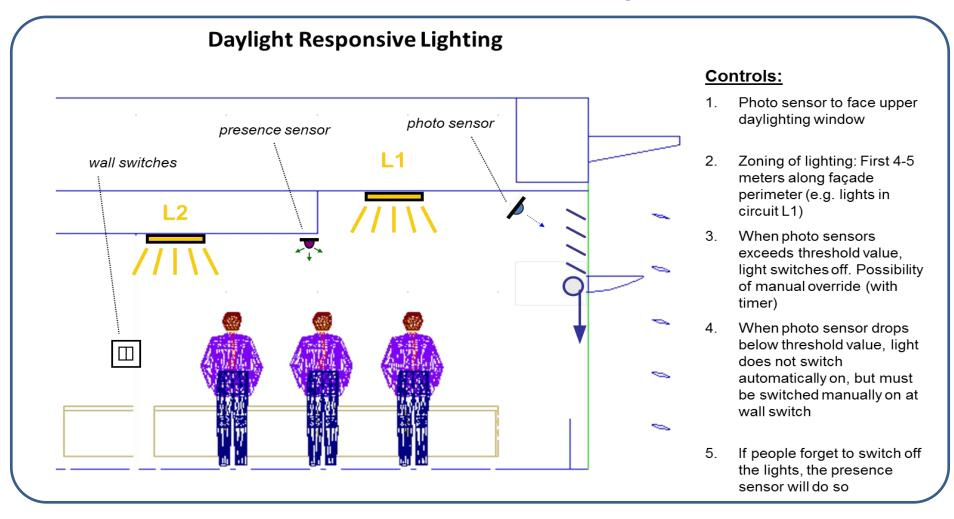
### **Daylighting along Facades**

(reflect daylight onto ceiling and deeper into the offices)



## **Daylighting**

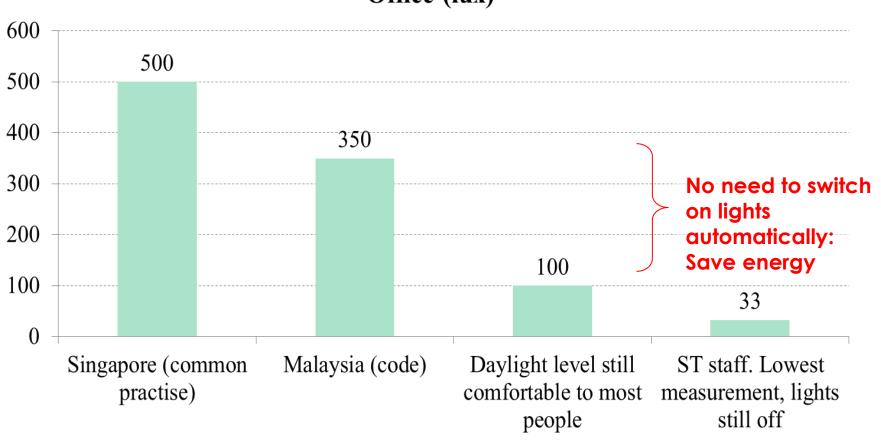
(controls for the electric light)



**<u>Lighting control</u>**: Automatic off. Manual on.

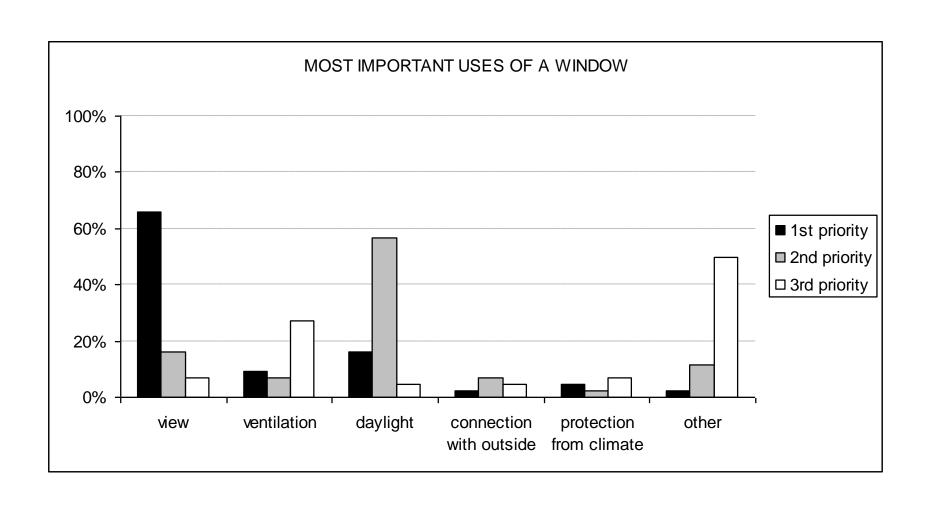
# Lighting Levels

#### Office (lux)

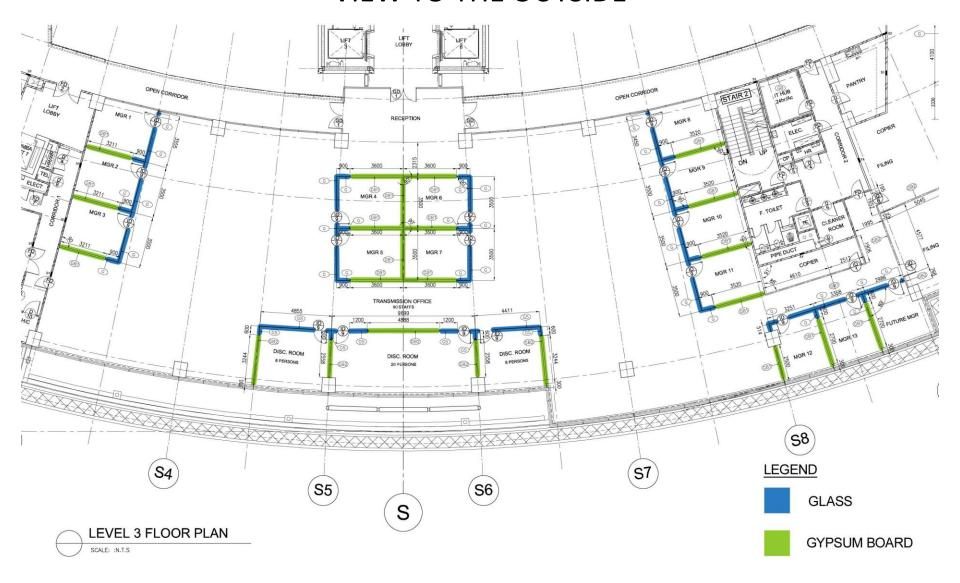


#### **Ensure Daylight & View in Offices**

(Survey among 46 building professionals in Singapore)



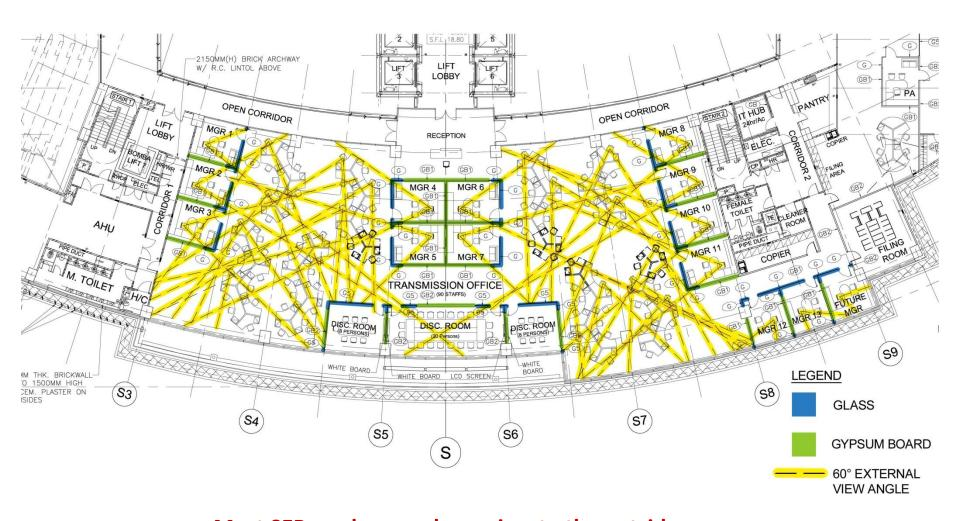
#### VIEW TO THE OUTSIDE



**REVISED TYPICAL OFFICE LAYOUT** 


(900mm GLASS AT MANAGER'S ROOM)


#### VIEW TO THE OUTSIDE



Most SEB workspaces have view to the outside and high connectivity with fellow employees, which is part of SEB's transformation process

### VIEWS & CONNECTIVITY in the office









### Daylight and Rain Bows(!) in Car Park

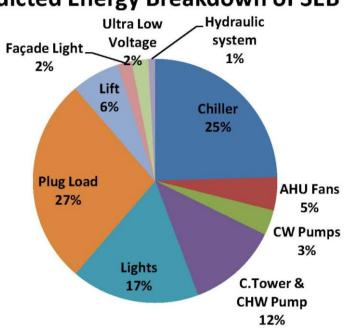


Video link: http://www.youtube.com/watch?v=d VY98RT1ql

#### **ENERGY BREAK-DOWN**

#### (computer simulation)

#### **Predicted Energy Breakdown of SEB**



#### PREDICTED ENERGY CONSUMED PER YEAR

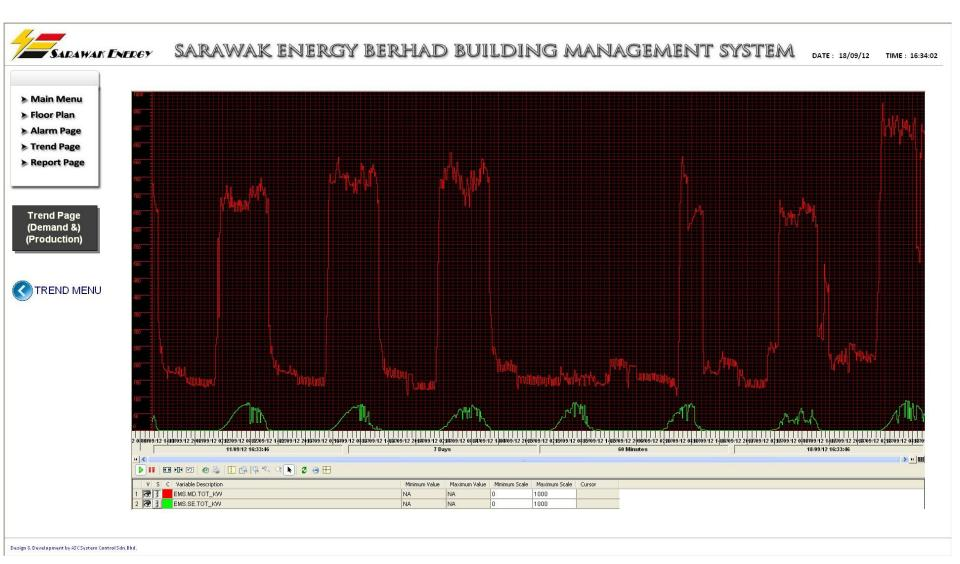
		1,1,4,4,5,4
Descriptions	Numbers	kWh/m2/year
Chiller (MWh/year)	965.6409	22.92
AHU Fans (MWh/year)	173.4494	4.30
CW Pumps (MWh/year)	132.1198	3.27
C.Tower & CHW Pump (MWh/year)	472.7487	11.71
Lights (MWh/year)	669.0509	16.57
Plug Load (MWh/year)	1079.0176	26.73
Lift (MWh/year)	280	6.94
Façade Light (MWh/year)	73.956	1.83
Ultra Low Voltage (MWh/year)	87.36	2.16
Hydraulic system (MWh/year)	34.1952	0.85
TOTAL (MWh/year)	3967.5385	98.3
Total (RM/year)	1,258,189	
Predicted Running Cost Average per month (RM/month)	104,849	

#### Simulated energy consumption = 98.3 kWh/m²/year

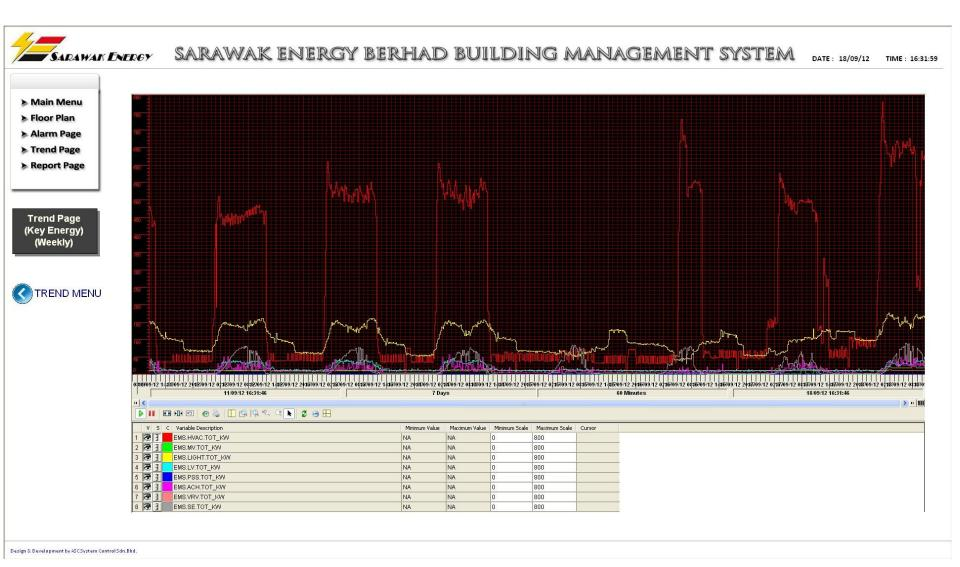
(Based on 1500 staff, GFA = 39893m<sup>2</sup> excluding car parks, Server Room & SCADA)

Current energy consumption = 80 kWh/m²/year (Based on 960 staff)

# Building Management System: Consumption vs. Production (solar)



# Building Management System: Key Energy Consumption Data (1 week)



### **GOOD INDOOR AIR QUALITY**







**General Office Area** 


**Library Reading Area** 







**Chairman's Room** 



**Lounge / Reading Area** 

Good air quality for environmentally friendly products

# ENERGY EFFICIENCY COOLING SYSTEM &

### RAINWATER HARVESTING



Air Handling Unit



Air Cooled Chiller



**Chilled Water Pump** 



**Cooling Tower** 



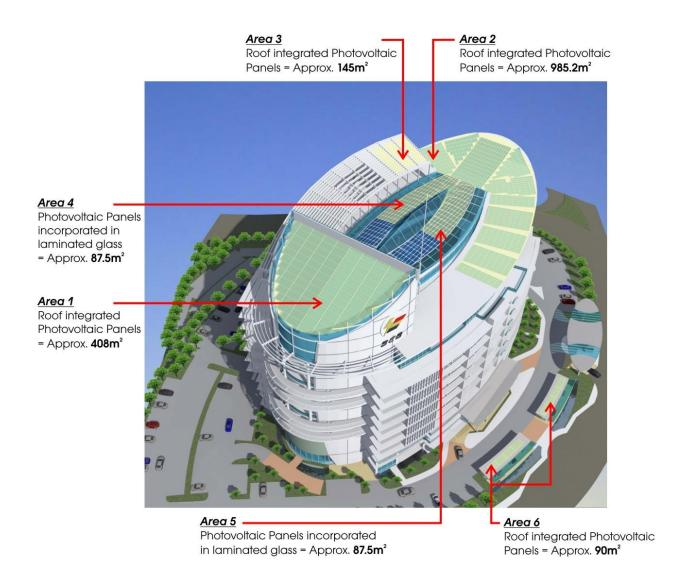
**Domestic Tank** 




Rain Harvesting Tank (10,000 gallons)

#### **Grid-Connected Solar Photovoltaic Panels**

(covers approx. 2% of the building's energy consumption)

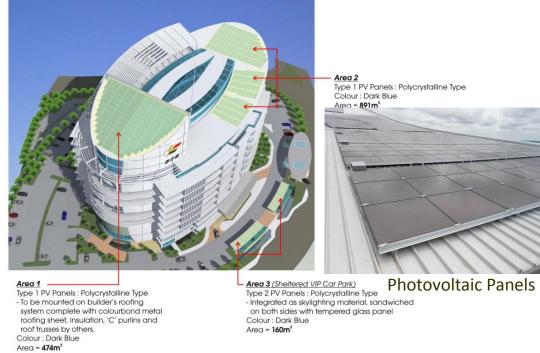


#### WATER EFFICIENCY & RENEWABLE ENERGY





Building Integrated Photovoltaics Panels (BIPV)



TOTAL TYPE 1 PV PANELS AREA: Area 1 + Area 2 = 1365m<sup>2</sup>
TOTAL TYPE 2 PV PANELS AREA: Area 3 = 160m<sup>2</sup>





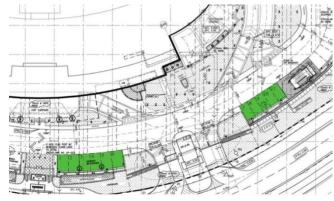




Low flow rate tap and water efficient flushing (50% savings)

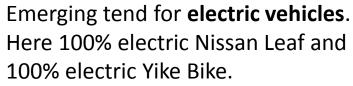
### GREEN VEHICLE CAR PARKING BAY





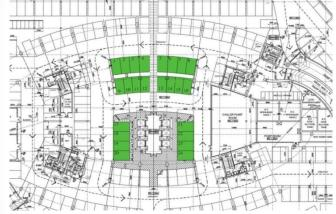
**VIP Sheltered Carpark** 





IEN Office, Kuala Lumpur, August 2012





Sub-Basement



Electrical vehicles could be an interesting new and green business opportunity for SEB

### Final Slide

#### **Sarawak Energy:**

"Power to Grow

- something to Show!"





1st Green Office Building in Sarawak

# Thank you



Gregers Reimann managing director

hp: 0122755630

email: gregers@ien.com.my

web: www.ien.com.my

